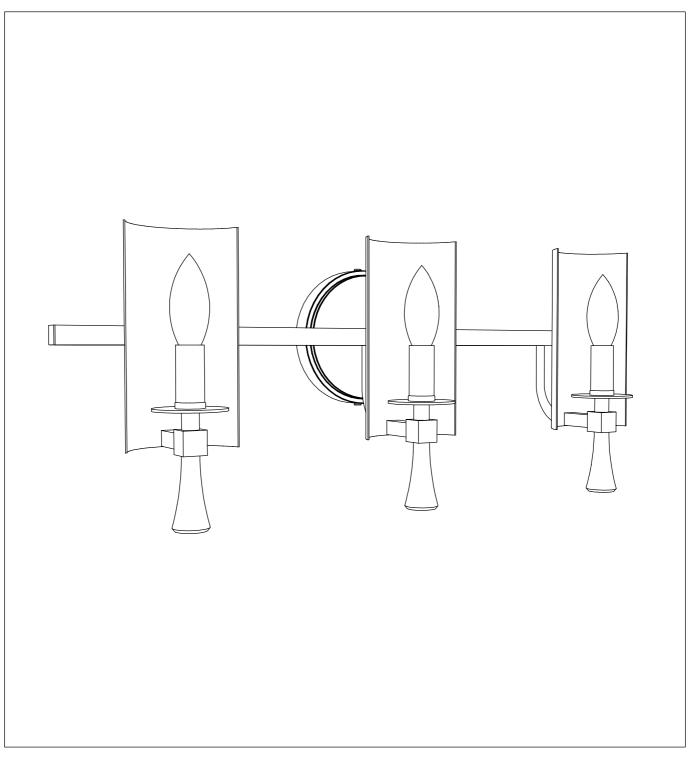
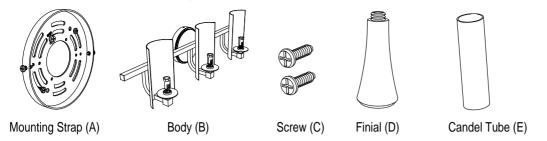


Please consult your electrician for hanging fixture and wiring.

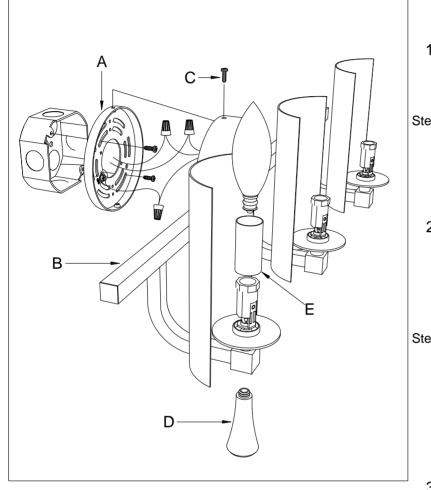


E12 3X60W

MADE IN CHINA Page 1 of (2) **IMPORTANT:** Turn off the power at the main fuse or circuit breaker box before starting installation.



Locate all hardware & components before discarding packaging



I).
Step.1: Remove mounting bracket (A) from fixture and install to electrical box.
(A)
(A

Step.3: Install body (B) to the outlet box and secure with screw(C). Install finial (D) on the body. Place the Candle Tube (E) over the socket, Install light bulb.

(B)

Cleaning & Care: Clean with soft cloth and a mild detergent. Do not use abrasive cleaner.