


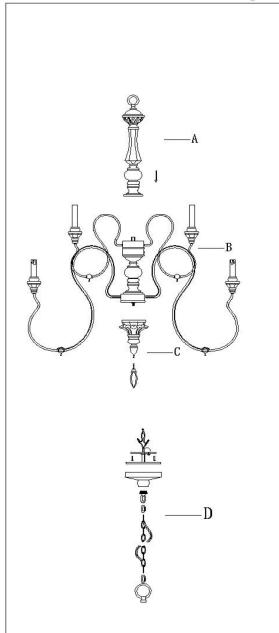
PRODUCT NAME: Olde World ITEM NUMBER: 39609SW

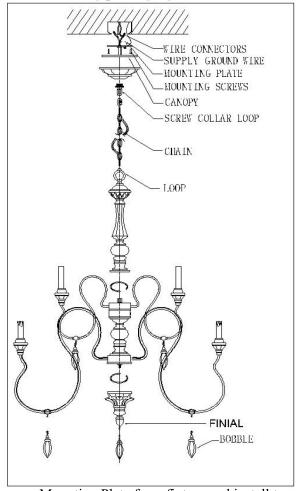
Please consult a qualified electrician before installation



Bulb (not included): 12 x 25W Candelabra Bulb

Locate all hardware & components before discarding packaging





- 1. Remove Mounting Plate from fixture and install to electrical box.
- 2. Pull wire through the Center Stem (A) as you install to Body (B) then attach Bottom Assembly (C). Open up arms on Body (B).
- 3. Add the appropriate amount of Chain to Top Loop on Center Stem (A) to achieve desired mounting height. Thread wire through every 3rd loop of chain.
- 4. Remove ring from loop and slide down chain. Place canopy onto chain and let slide to top of fixture. Install nipple and cross bar into top of chain loop.
- 5. Wire fixture to wires in outlet box. Copper wire is for Ground. Pull canopy through chain and use Screw Collar Loop to tighten securely.
- 6. Install Candelabra base Light Bulbs on Candle Covers.

Page 2of(2)