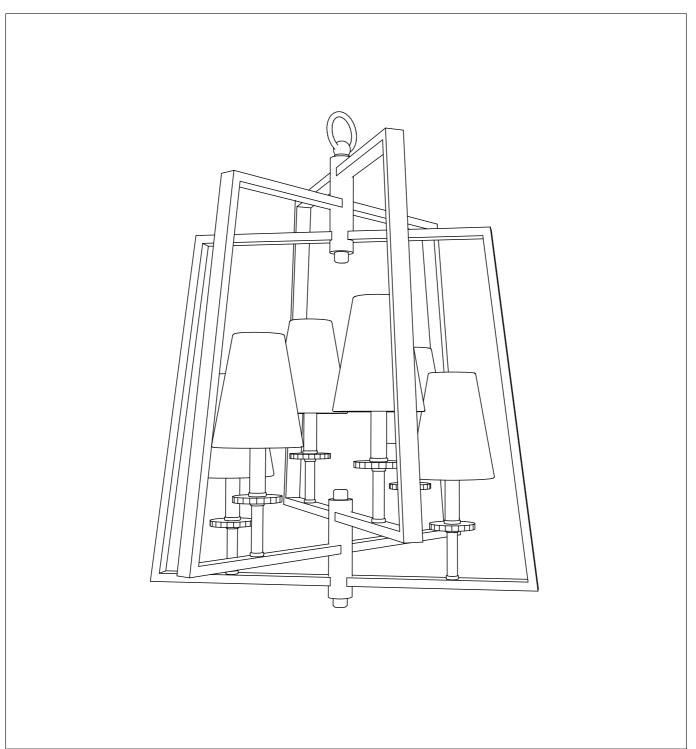
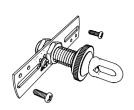


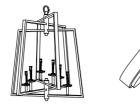
Please consult your electrician for hanging fixture and wiring.



IMPORTANT: Turn off the power at the main fuse or circuit breaker box before starting installation.



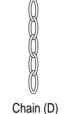
Mounting Strap (A)



Body (B)



Canopy (C)

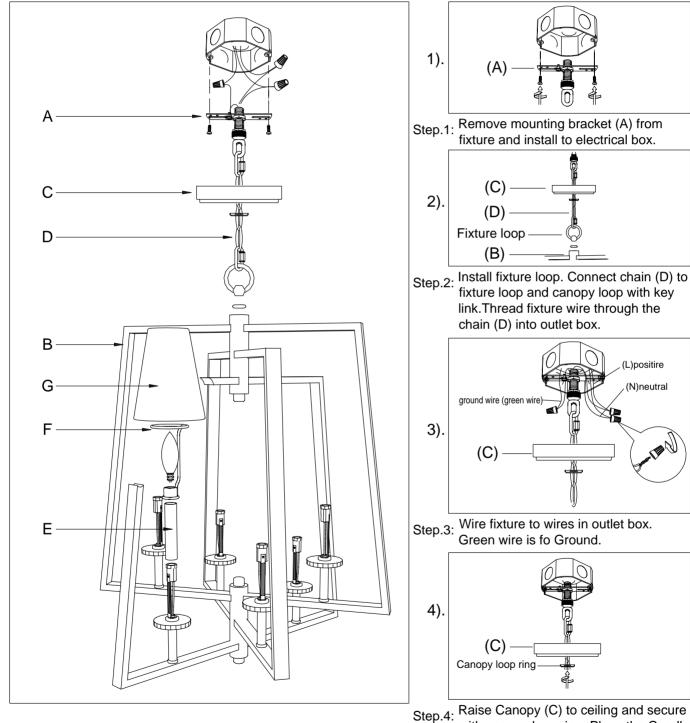


Candel Tube (E)



Harp (F) Shade (G)

Locate all hardware & components before discarding packaging



Cleaning & Care: Clean with soft cloth and a mild detergent. Do not use abrasive cleaner.

with canopy loop ring. Place the Candle Tube (E) over the socket and place Harp (F) on the tube.Install light bulb.Place glass Shade (G) on the harp.