
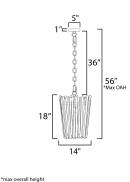
Job Type:



PRODUCT DESCRIPTION

Staggered branches of eucalyptus are meticulously linked together to form a tapered bouquet shade, showcasing exceptional handcraftsmanship. Each branch is individually shaped, with the wood finished in a hand-applied Weathered White that beautifully complements the multi-tonal Dark Bronze metal accents. A coordinating large wall sconce echoes this design, reinforcing the collection's cohesive style. This striking combination of natural materials and refined craftsmanship highlights the collection's inherent elegance.



MEASUREMENTS DIM

CANOPY

DIMMABLE

DIMENSION	
MAX OAH	

HANGING WEIGHT LAMPING

INPUT VOLTAGE	:1
BULB	:

20V

:

: 1 x 60W Incandescent E26 Medium , 60W Total **BULB INCLUDED** : (Not Included)

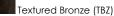
: 14" L x 14" W x 18" H

: 5" W x 1" H x 5" L

: 54" OAH

: 17 lb

FINISHES OPTION



MATERIAL Eucalyptus, Steel

RATINGS CULus Dry Location



ADDITIONAL **OPERATING TEMPERATURE:** -20°C (-4°F), 40°C (104°F)

Always consult a qualified electrician before installing any lighting product.



WESTERN DISTRIBUTION CENTER (HEADQUARTER) 253 NORTH VINELAND AVE I CITY OF INDUSTRY, CA 91746

EASTERN DISTRIBUTION CENTER 101 GARDNER PARK | PEACHTREE CITY, GA 30269

P. 626.956.4200 | F. 626.956.4225 | maximlighting.com